

## **30 SEPTEMBER 2018**







# Leasing Sector in Turkey



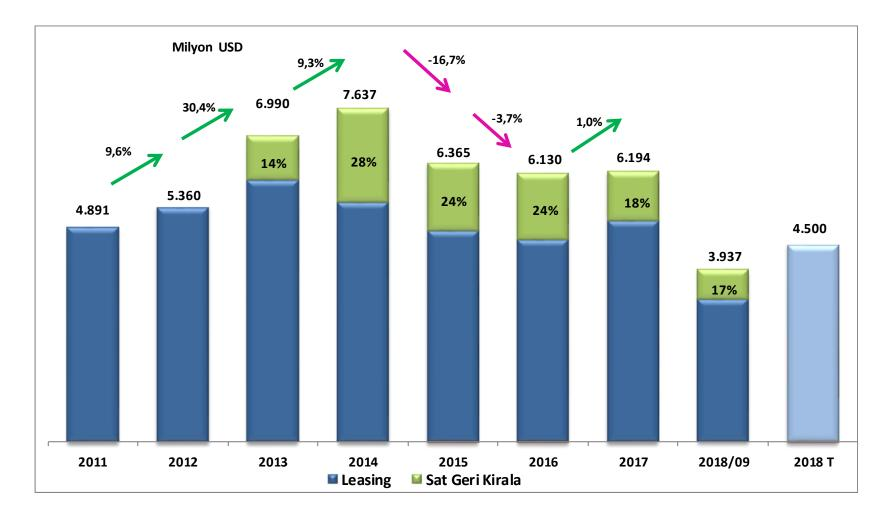


3

- ✓ VAT is %1 for various types of machinery
- ✓ Expertise on SMEs, consultancy and know-how support in addition to funding
- ✓ FX borrowing option (for selective assets)
- ✓ Fast credit approvals (leased-asset ownership), flexible payment plans
- ✓ Sale-and-lease back and operating leases were added to finance leases in 2013 by a regulation change.

#### **Leasing Sector**

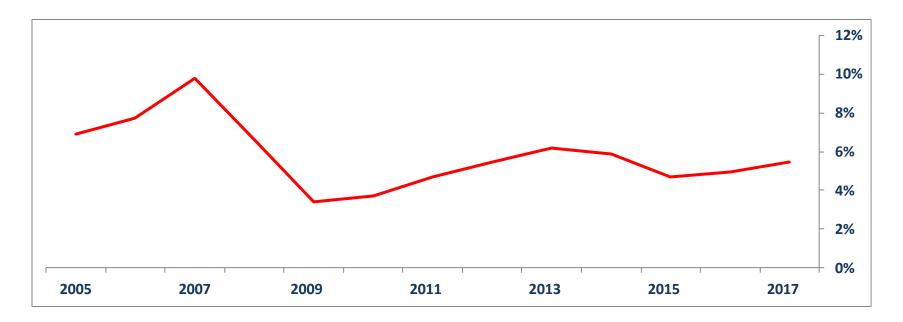
# Leasing Volume



5

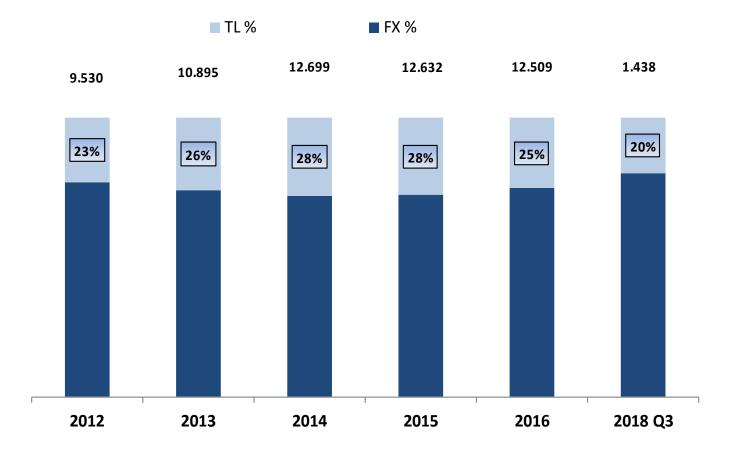
#### **Turkey Leasing Penetration**

Leasing penetration is still at low levels compared to EU average of 15% and North America average of 21,5%.

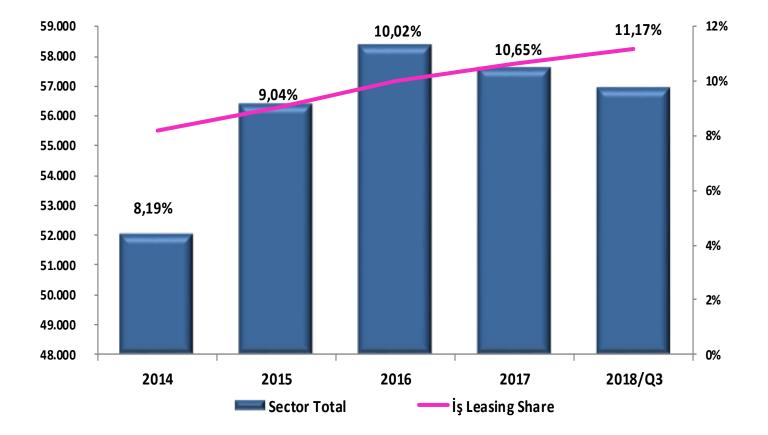


Penetration: Leasing volume/ Private sector fixed investments

# Leasing Receivables



## **Customer Base**







# **Company Overview**

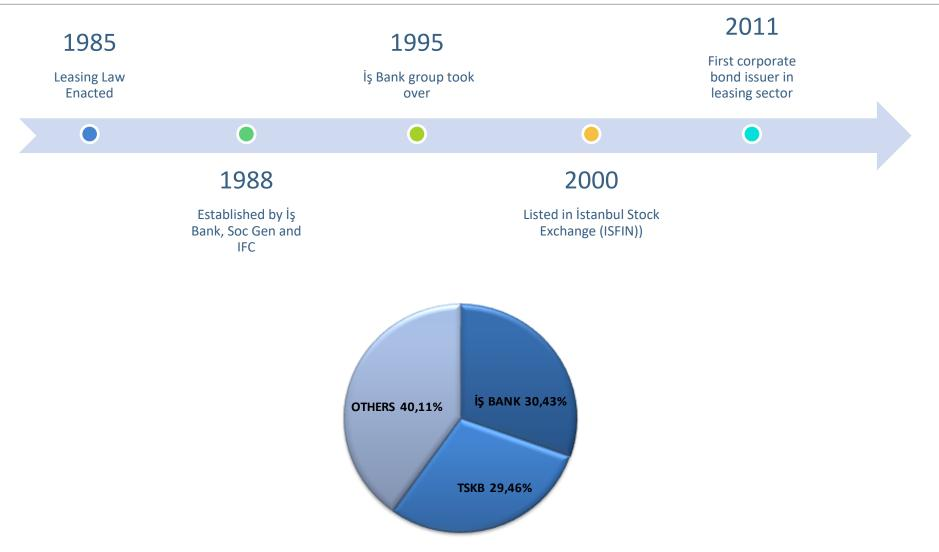




#### History

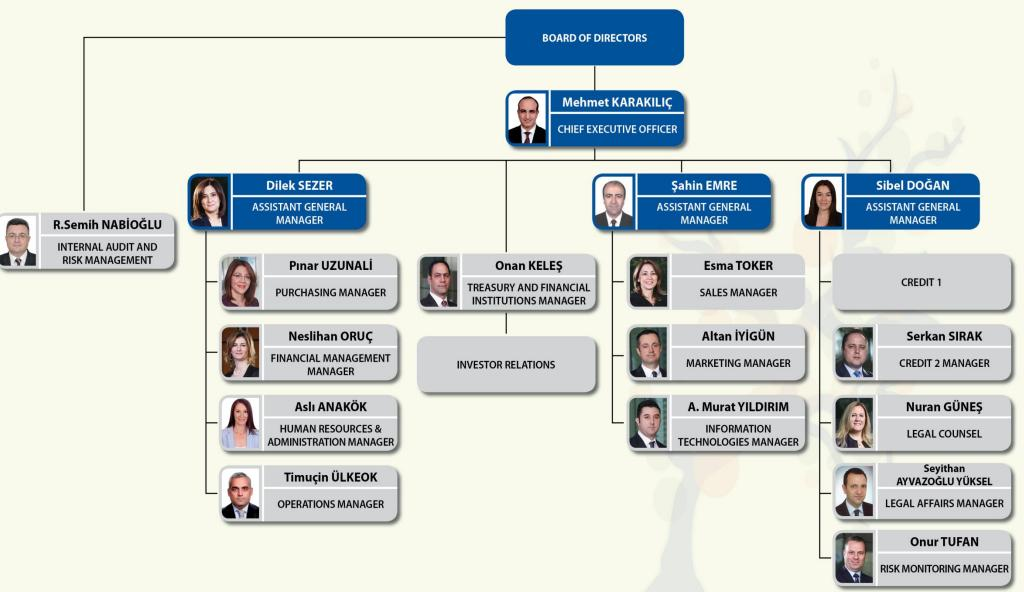
### **Milestones & Shareholders**

9

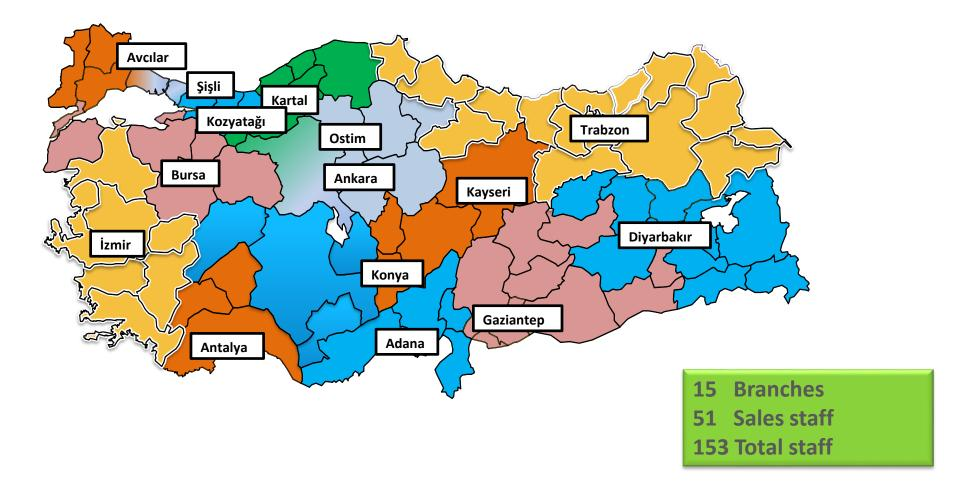


#### Company

#### **ORGANIZATION CHART**



## **BRANCH NETWORK**







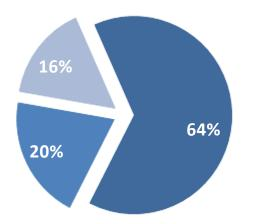
# Lease Portfolio





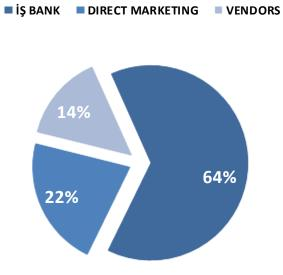
2017

■ İŞ BANK ■ DIRECT MARKETING ■ VENDORS

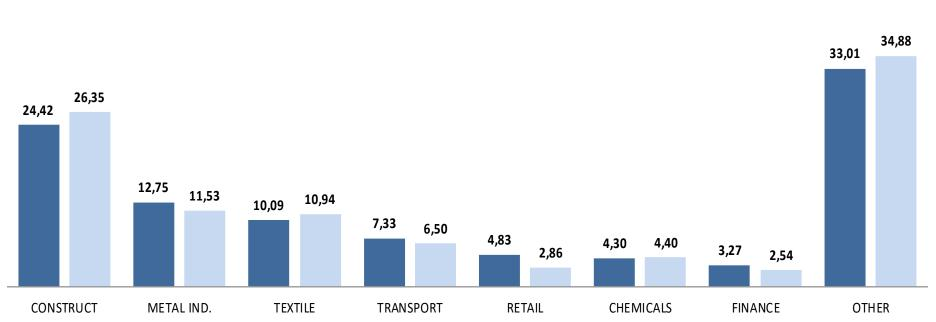


İşbank: 1342 local and 22 foreign branches, largest network among private banks.

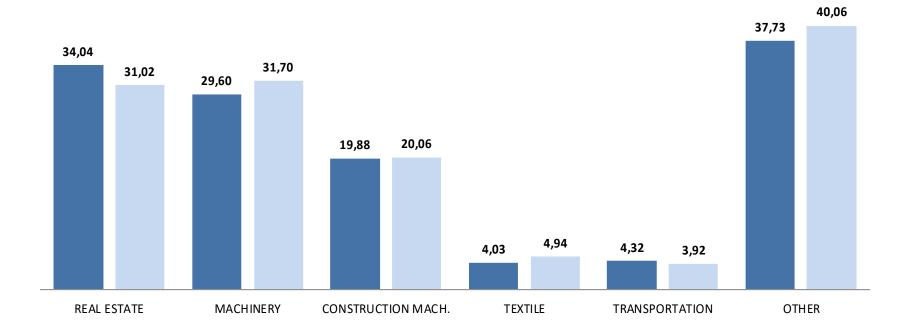
#### 2018/Q3



## SECTORAL DISTRIBUTION, %

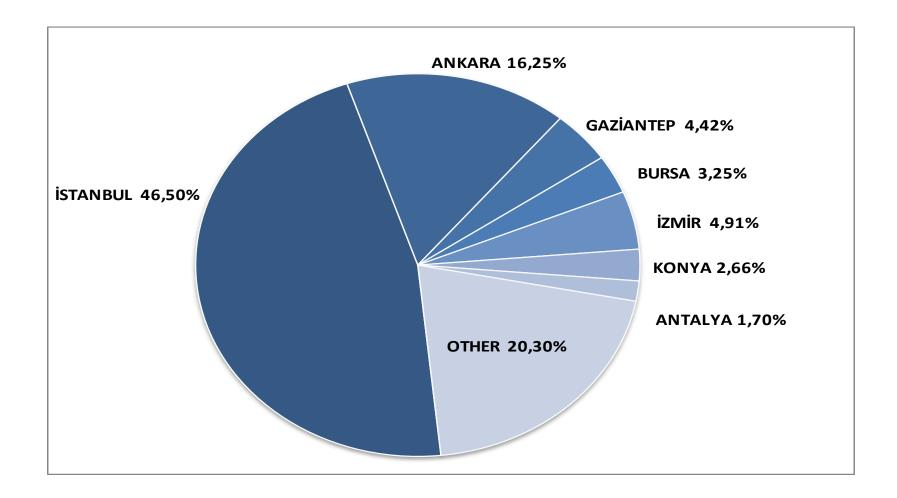


2017 2018 Q3



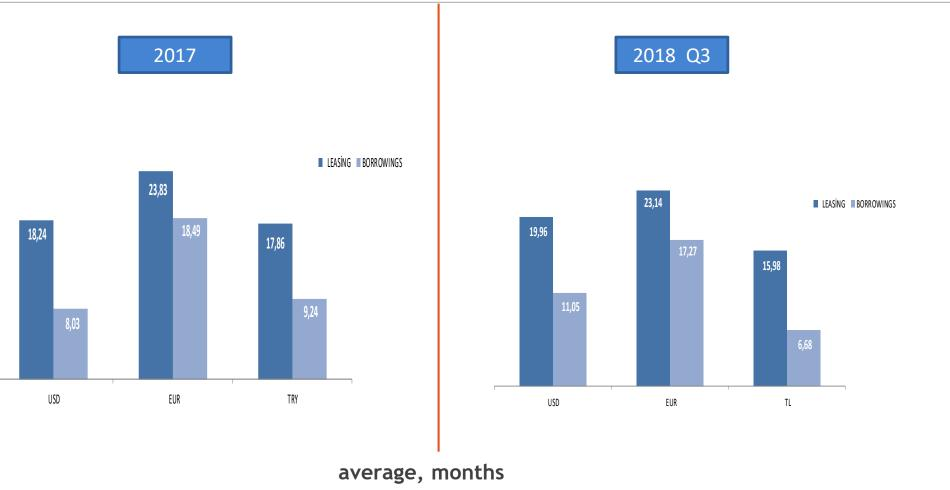
2017 2018 Q3

## GEOGRAPHICAL DISTRIBUTION, %



#### Leasing - Borrowing

## MATURITY DISTRIBUTION, %



\*TL funded by equity is included in the calculation.

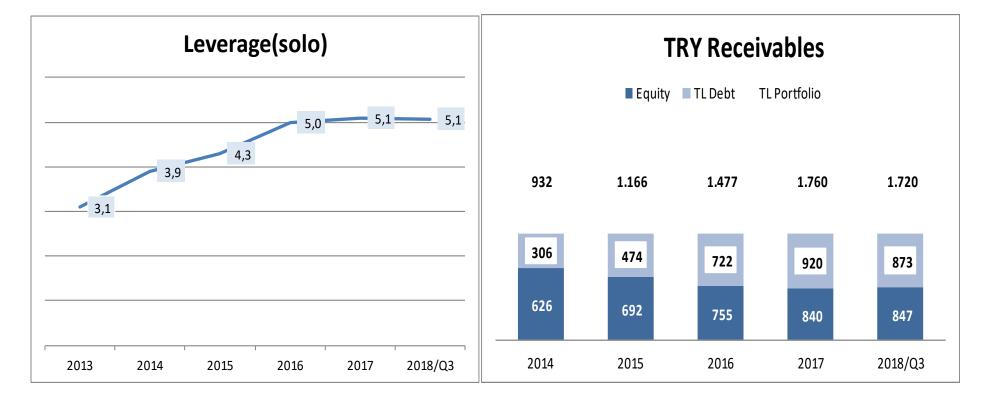
# CURRENCY DISTRIBUTION, %

TL 36%	TL 36%	TL 39%	
USD 32%	USD 24%	USD 23%	
EUR 33%	EUR 39%	EUR 38%	
2016	2017	2018/03	

2016

2017

2018/Q3



Increased leverage by gaining market share

- Strong relations with international and local banks.
  - Closed a club loan transaction of 80 million US\$ in 2018.
  - Bilateral loans (all unsecured)
- First TL corporate bond issuer in leasing sector, outstanding nominal balance 1.4 billion TL, maturities range between 3 months to 18 months.
- IFI and ECA Funding
  - IFC renewable energy and energy efficiency facility, World Bank EFIL- SME loans, CEB SME loans, BSTDB SME loan, ECO-Trade Bank,
  - o Eximbank loans to support exporters
- Islamic Debt Markets
  - o Closed two Murabaha facilities
- Strategy aiming diversification of creditors and debt products, maturity mismatch within manageable limits





# **Financial Performance**





# FINANCIAL HIGHLIGHTS

TL Million, consolidated	2015	2016	2017	2018 Q3	Δ
Leasing Receivables, Net	3.287	4.001	4.701	6.580	40,0%
Factoring Receivables, Net	1.951	2.986	4.207	2.158	-48,7%
Non Performing Receivables	183	231	266	319	19,7%
Provisions	140	150	180	202	11,8%
Total Assets	5.581	7.480	9.283	9.164	-1,3%
Financial Liabilities	4.661	6.394	8.038	7.447	-7,4%
Equity	738	830	975	1.070	9,8%
Net Interest Income	121	146	82	97	17,9%
Provisions Expenses	-48	-23	-33	-24	-26,7%
Consolidated net Profit	82	104	113	95	-15,9%
RATIOS					
NPL / Receivables	3,4%	3,2%	2,9%	3,6%	
Provision Ratio	76,3%	65,1%	67,7%	63,2%	
Cost / Income	37,0%	37,7%	66,3%	48,5%	]
ROE	12,2%	13,2%	12,5%	12,4%	]
ROA	1,8%	2,1%	1,3%	1,4%	

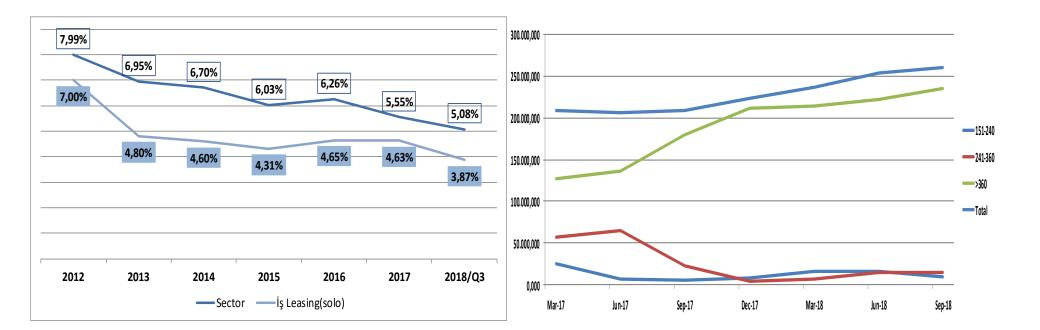
## SOLO KEY FIGURES

(Million TL)	2015	2016	2017	2018/Q3	Δ	2015	2016	2017	2018/Q3	Δ
Financial Highlights	İş				Sector					
Leasing Receivables	3.249	3.921	4.617	6.476	40%	36.728	44.022	51.990	71.886	38%
Total Assets	3.656	4.508	5.069	7.013	38%	40.655	48.500	58.053	79.280	37%
Equity	692	755	840	847	1%	6.930	7.800	8.567	9.484	11%
Net Profit	81	82	74	24	-68%	809	922	940	936	0%
NPL Ratio	4,3%	4,7%	4,6%	3,9%		6,0%	6,3%	5,5%	5,1%	
Debt/Equity	4,0	4,7	5,0	7,3		4,5	4,8	5,8	7,4	
ROE *	10,3%	11,7%	10,0%	4,6%		13,1%	13,0%	11,5%	10,8%	
ROA	2,4%	2,0%	1,5%	0,5%		2,1%	2,1%	1,8%	1,7%	

# \*: Bonus shares from İş Factoring (19 million TL) in 2015 have been off-set

#### **Financial Perfomance**

#### NPL

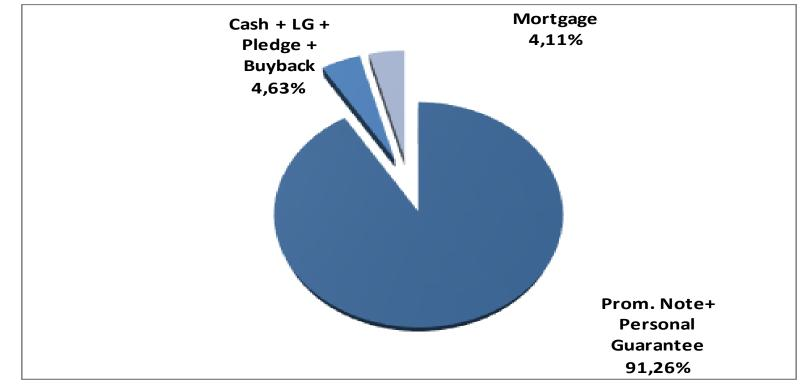


Consolidated	31.12.2015	31.12.2016	31.12.2017	30.09.2018	000 TL	LOSS RESERVE
Gross NPL /Total	3,40%	3,23%	2,93%	3,57%	2017 Opening	(180.256)
Receivables	3,40 /0	3,2370	2,9370	3,37 /0	Reversals	3.026
Net NPL / Net	0 0 20/	1 1 50/	0,97%	1 2/0/	New provisions	(24.290)
Receivables	0,83%	1,15%	0,97%	1,34%	30.09.2018 Closing	(201.520)



Leased assets are legally possessed by the lessor so they are the collateral of the leasing loan.

Depending on the lessee's credit ratings and second hand value of the leased asset, additional collaterals might be demanded.



\*Group leasing transactions excluded

### RATING

FitchRatings

Foreign Currency	
Long-Term	B+
Short-Term	В
Outlook	Negative
Turkish Lira	
Long-Term	BB-
Short-Term	В
Outlook	Negative
National	
Long-Term	A+(tur)
Outlook	Stable
Support Score	4

Corporate Governance Rating (Saha-2016) : 9.17

The information in this document has been obtained by İş Finansal Kiralama A.Ş. ("İş Leasing") from sources believed to be reliable, however, İş Leasing can not guarantee the accuracy, completeness, or correctness of such information. This document has been issued for information purposes only. The financial reports and statements announced by İş Leasing to the public and the relevant corporations are accepted to be the sole material. İş Leasing does not accept any liability whatsoever for any direct or consequential loss arising from any use of this document or its contents due to the misleading information in this document. All estimations, if any, contained in this document are the opinions of İş Leasing and can be subject to change without notice. This document can not be interpreted as an advice to the investors and İş Leasing can not be held responsible for the results of the investment decisions made on the account of this document.